TOTAL STUDENTS



314

STUDENTS APPEARED



313

HIGHEST SCORE



494(98.8)

AVERAGE SCORE



354(70.80%)

PASS



283(90.42%)

TOTAL DISTINCTIONS



790

AVERAGE DISTINCTIONS



2.52

CLASS: 10th

SUBJECTS GRADE AND MARKS WISE DISTRIBUTION

Legend

Putting all the passed students in a rank order & will award as follows: ABT - ABSENT |

Grades distribution

В1 В2 C1 C2 D1 90-100 80-89 70-79 60-69 50-59 40-49 30-39 20-29 10-19 0-9

A1 - Top 1/8 of the passed candidates | A2 - Next 1/8 of the passed candidates,... |

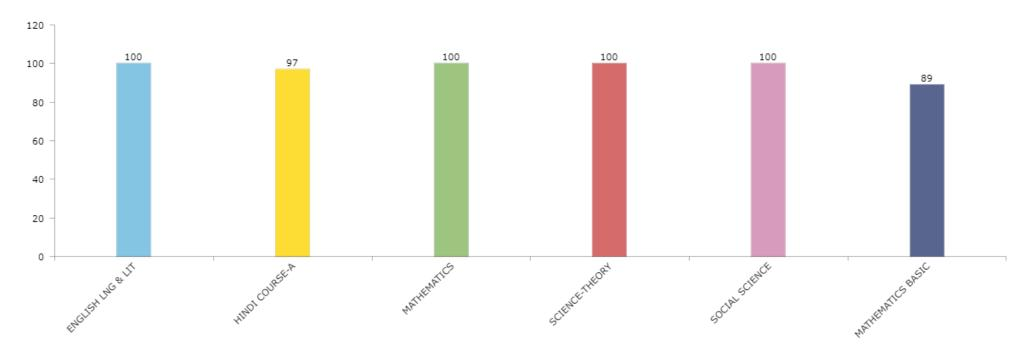
Marks distribution D1 - Next 1/8 of the passed candidates | D2 - Last 1/8 of the passed candidates | E - ESSENTIAL REPEAT candidates

Subject Name	Average Score	Performance Index	Grade distribution	Distribution of Marks	Students Enrolled
ENGLISH LNG & LIT	77.90	65	52 49 67 36 29 38 23 17 2	101 71 60 42 24 11 2 2 0 0	313
HINDI COURSE-A	73.07	57	40 45 35 41 36 31 47 35	79 77 44 43 18 <u>5</u> 1 <u>2</u> 0	313
MATHEMATICS	69.30	64	44 40 44 29 22 20 22 10 13	44 49 44 34 26 24 12 9 2 0	244
SCIENCE-THEORY	66.24	58	43 49 63 23 25 27 35 32 16	58 54 49 32 35 37 32 10 6 0	313
SOCIAL SCIENCE	71.80	57	36 37 44 44 ⁴⁸ 39 38 23 4 4	59 60 ⁷⁰ 49 33 27 12 2 1 0	313
MATHEMATICS BASIC	47.97	47	9 10 6 5 4 7 8	5 6 8 12 9 10 2 0	69

SUBJECT WISE DISTINCTIONS

No. of Subjects	No. of Students
6	0
5	95
4	37
3	22
2	37
1	27
0	95

SUBJECT WISE HIGHEST MARKS

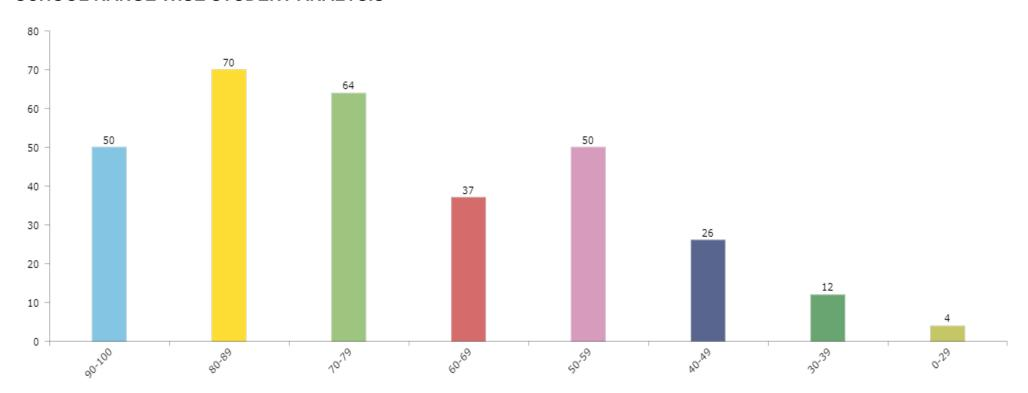


CLASS: 10th

SUBJECT WISE TOPPERS

udent Name	Marks
JAS BAJPAI	100
NIRUDH AGGARWAL	100
RSHIKA MAHAJAN	97
VIDHA RASHI	97
JAS BAJPAI	100
JSHAR KUMAR	100
JAS BAJPAI	100
ARANA JAIN	100
HITRAKSHEE	89
	IAS BAJPAI RIRUDH AGGARWAL RISHIKA MAHAJAN VIDHA RASHI JAS BAJPAI JISHAR KUMAR JAS BAJPAI RANA JAIN

SCHOOL RANGE WISE STUDENT ANALYSIS



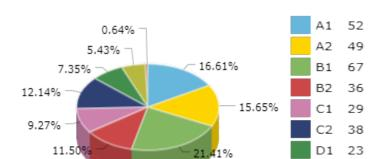
D2 17

2

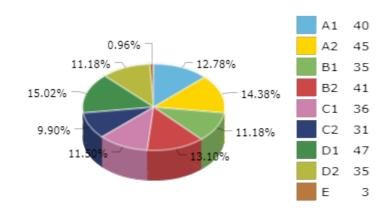
Ε

SUBJECTS GRADE WISE STUDENT ANALYSIS

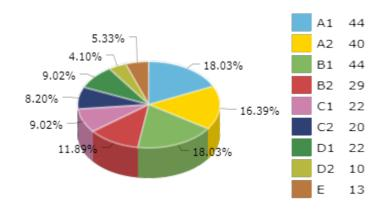
ENGLISH LNG & LIT



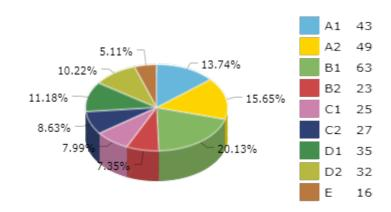
HINDI COURSE-A



MATHEMATICS



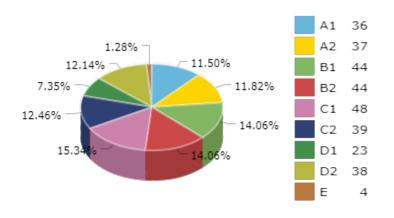
SCIENCE-THEORY

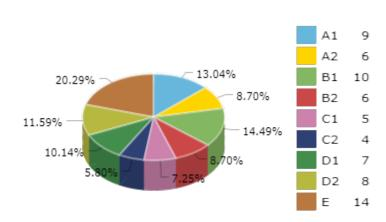


SUBJECTS GRADE WISE STUDENT ANALYSIS

SOCIAL SCIENCE

MATHEMATICS BASIC

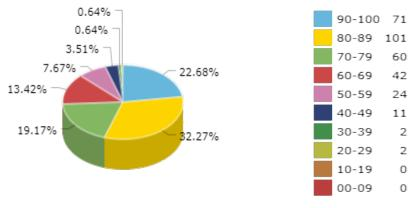




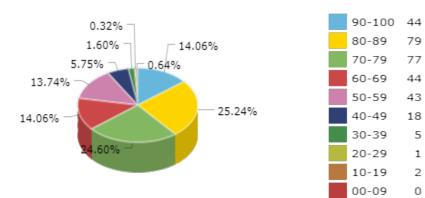
SUBJECTS RANGE WISE STUDENT ANALYSIS

ENGLISH LNG & LIT

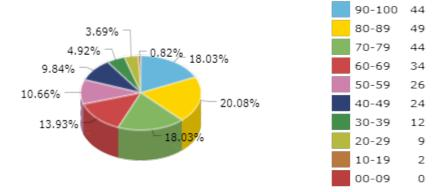
0.64% 7



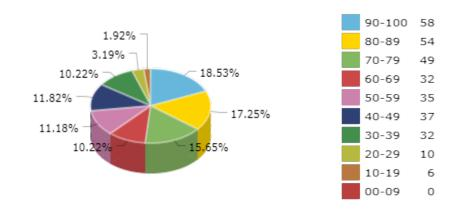
HINDI COURSE-A



MATHEMATICS



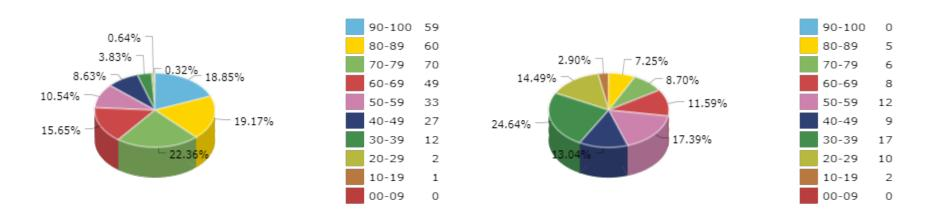
SCIENCE-THEORY



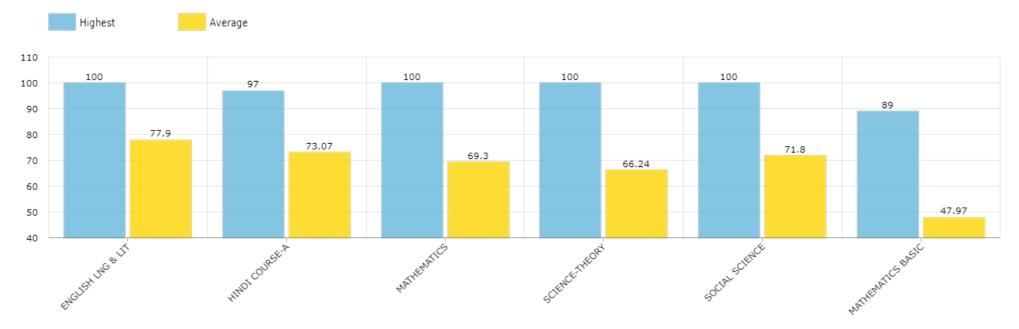
SUBJECTS RANGE WISE STUDENT ANALYSIS

SOCIAL SCIENCE

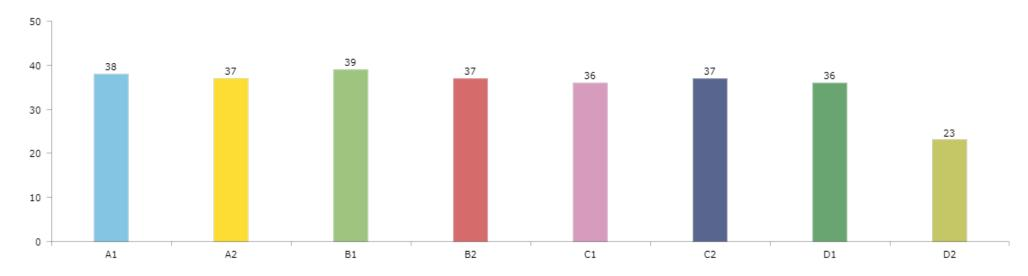
MATHEMATICS BASIC



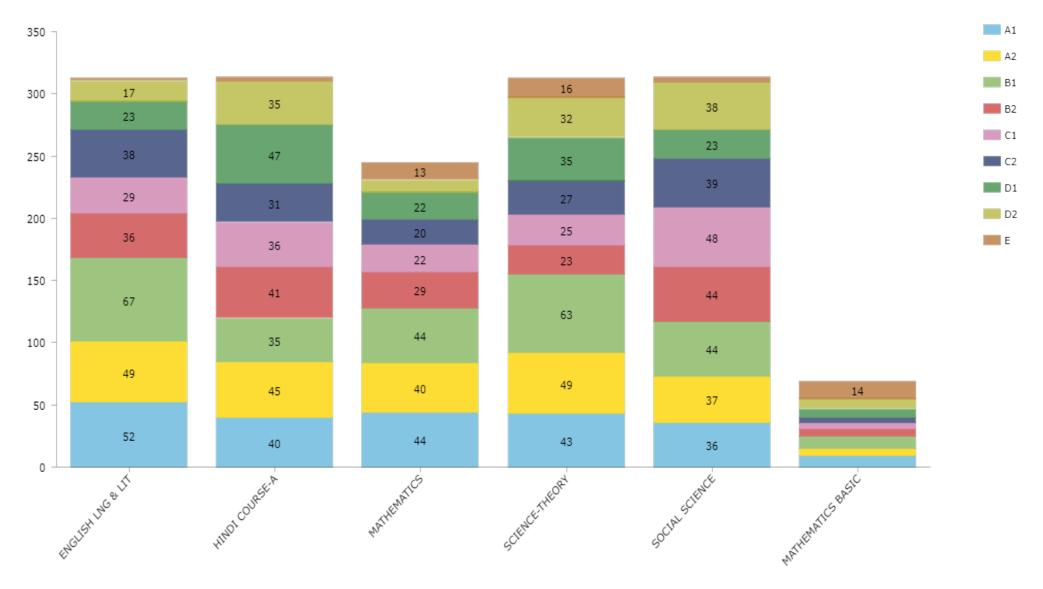
HIGHEST AND AVERAGE SCORE



SCHOOL PERFORMANCE GRADE WISE



GRADE WISE NUMBER OF STUDENTS LIST



Subjects	A1	A2	B1	B2	C1	C2	D1	D2	E
ENGLISH LNG & LIT	52	49	67	36	29	38	23	17	2
HINDI COURSE-A	40	45	35	41	36	31	47	35	3
MATHEMATICS	44	40	44	29	22	20	22	10	13
SCIENCE-THEORY	43	49	63	23	25	27	35	32	16
SOCIAL SCIENCE	36	37	44	44	48	39	23	38	4
MATHEMATICS BASIC	9	6	10	6	5	4	7	8	14