**TOTAL STUDENTS** 



330

**STUDENTS APPEARED** 



330

**HIGHEST SCORE** 



488(97.6)

**AVERAGE SCORE** 



379(75.80%)

**PASS** 



324(98.18%)

**ESSENTIAL REPEAT** 



0

**AVERAGE DISTINCTIONS** 



2.91

**Absent** 



0

**TOTAL DISTINCTIONS** 



960

SCHOOL NAME: ST XAVIER'S SCHOOL RAJ NIWAS MARG DELHI (School Code: 85053)

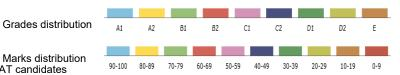
SUBJECTS GRADE AND MARKS WISE DISTRIBUTION

Legend

Putting all the passed students in a rank order & will award as follows: ABT - ABSENT |

A1 - Top 1/8 of the passed candidates | A2 - Next 1/8 of the passed candidates,... |

Marks distribution D1 - Next 1/8 of the passed candidates | D2 - Last 1/8 of the passed candidates | E - ESSENTIAL REPEAT candidates



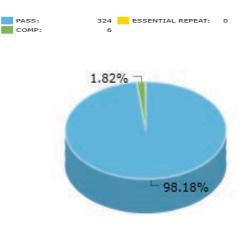
CLASS: 10th

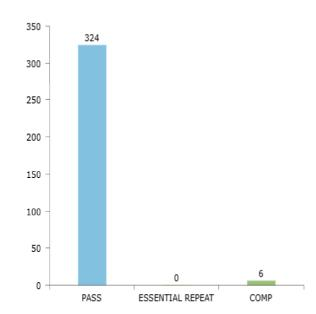
Subject Name	Average Score	Performance Index	Grade distribution	Distribution of Marks	Students Enrolled
ENGLISH LNG & LIT	81.66	71	78 64 49 57 27 26 21 8 0	106 106 63 34 18 3 0 0 0 0	330
HINDI COURSE-A	74.62	58	69 52 36 49 46 23 0	86 76 60 39 15 4 0 0 0	330
MATHEMATICS	73.15	72	58 34 43 42 25 17 5 2 1	47 45 43 42 29 18 2 1 0 0	227
SCIENCE-THEORY	72.69	71	92 47 55 44 34 27 12 14 5	92 47 55 49 42 26 18 1 0 0	330
SOCIAL SCIENCE	81.80	71	102 44 61 47 26 22 17 11 0	126 89 59 28 17 9 2 0 0 0	330
MATHEMATICS BASIC	57.02	51	27 27 19 2 6 7 5 8 2	27 32 3 5 7 17 11 1 0 0	103

# **SUBJECT WISE DISTINCTIONS**

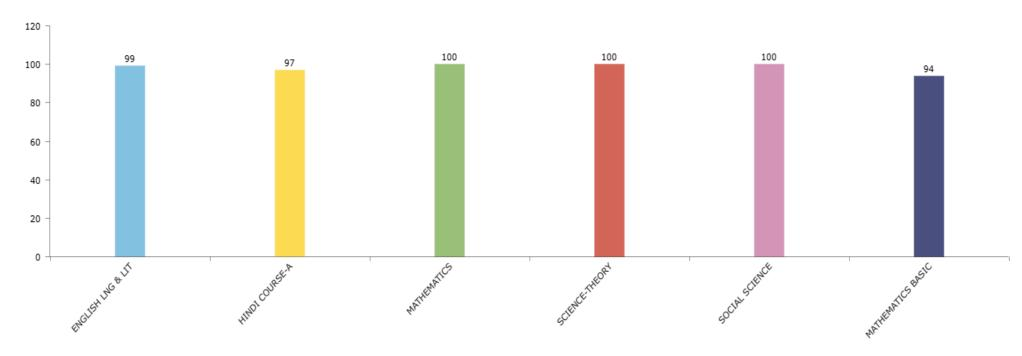
# **SCHOOL RESULT**

No. of Subjects	No. of Students
6	0
5	104
4	50
3	36
2	47
1	38
0	55





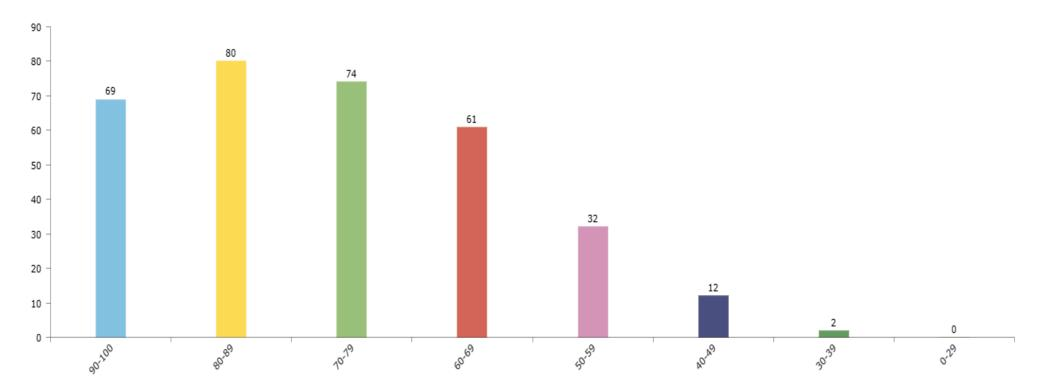
#### SUBJECT WISE HIGHEST MARKS



# **SUBJECT WISE TOPPERS**

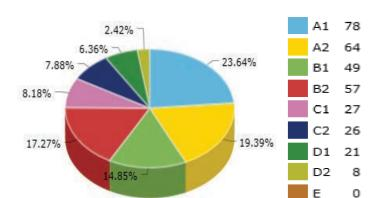
Subject	Student Name	Marks
ENGLISH LNG & LIT	AANJANEYA BHATTACHARJEE	99
ENGLISH LNG & LIT	BADAL CHAUDHARY	99
ENGLISH LNG & LIT	CHRISTA TRESSA TOMY	99
HINDI COURSE-A	YASHIKA	97
MATHEMATICS	ADITYA SHARMA	100
MATHEMATICS	ADITYA VERMA	100
MATHEMATICS	SHRISH KUMAR SINHA	100
MATHEMATICS	VANSH MITTAL	100
SCIENCE-THEORY	AASHI	100
SCIENCE-THEORY	SHIVANGI	100
SCIENCE-THEORY	SIDDHARTH KUMAR MAURYA	100
SOCIAL SCIENCE	AANJANEYA BHATTACHARJEE	100
SOCIAL SCIENCE	BADAL CHAUDHARY	100
MATHEMATICS BASIC	PRACHI	94
MATHEMATICS BASIC	VIDYANSHU GAUTAM	94

# SCHOOL RANGE WISE STUDENT ANALYSIS

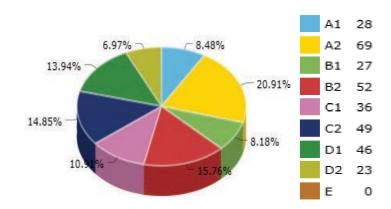


## SUBJECTS GRADE WISE STUDENT ANALYSIS

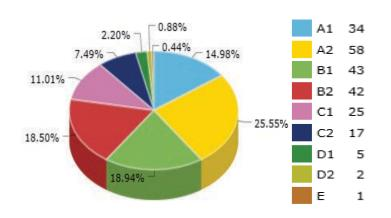
#### **ENGLISH LNG & LIT**



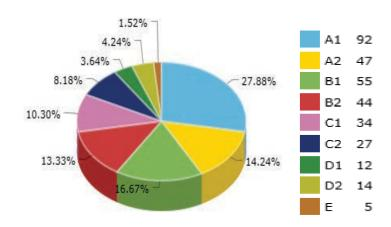
#### HINDI COURSE-A



#### **MATHEMATICS**



#### SCIENCE-THEORY



D2 11

0

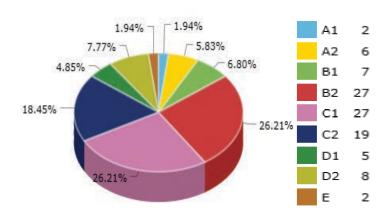
# **SUBJECTS GRADE WISE STUDENT ANALYSIS**

#### SOCIAL SCIENCE

8.48%

# 3.33% A1 44 5.15% A2 102 6.67% B1 61 7.88% C1 26 14.24% C2 22 D1 17

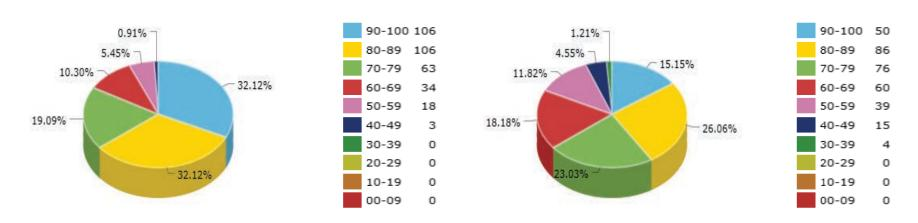
#### MATHEMATICS BASIC



### SUBJECTS RANGE WISE STUDENT ANALYSIS

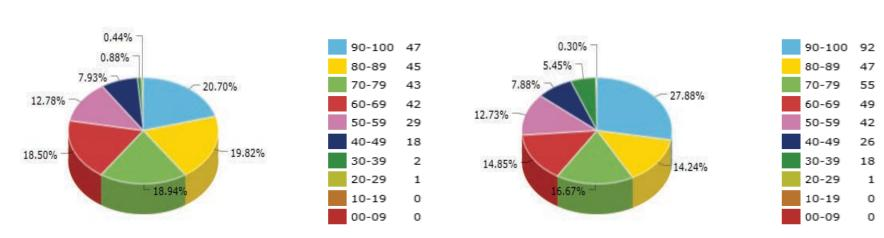
#### **ENGLISH LNG & LIT**

#### HINDI COURSE-A



#### **MATHEMATICS**

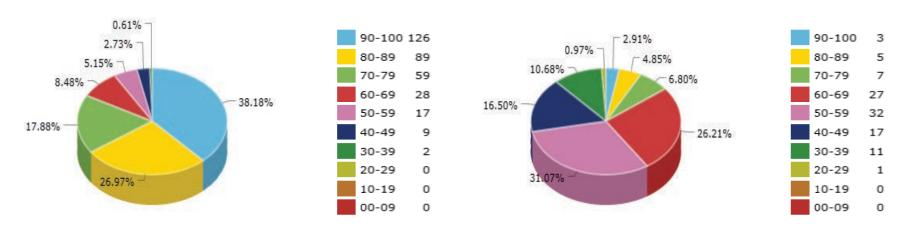
#### SCIENCE-THEORY



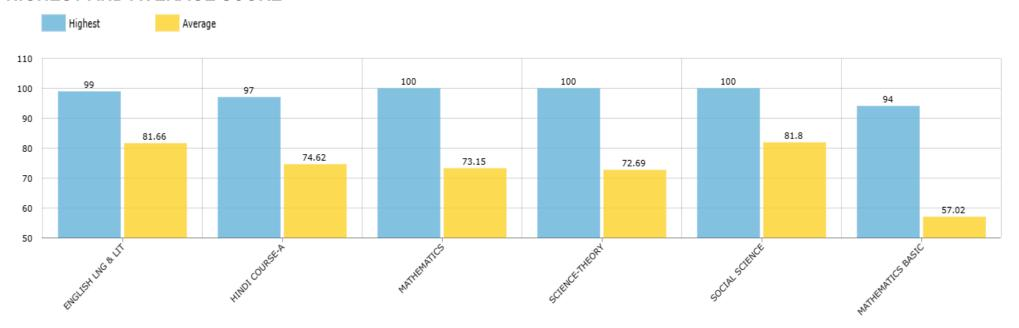
# **SUBJECTS RANGE WISE STUDENT ANALYSIS**

#### SOCIAL SCIENCE

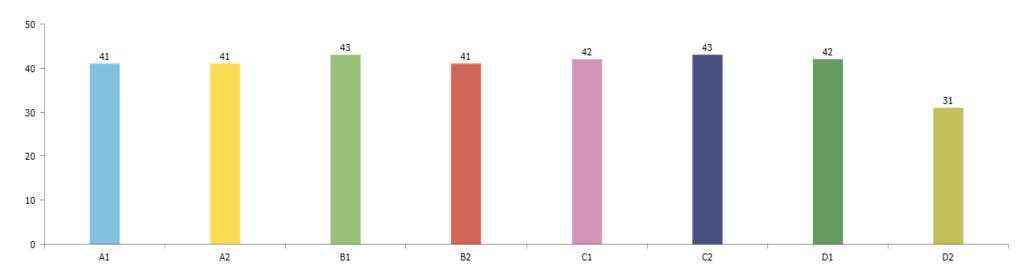
#### MATHEMATICS BASIC



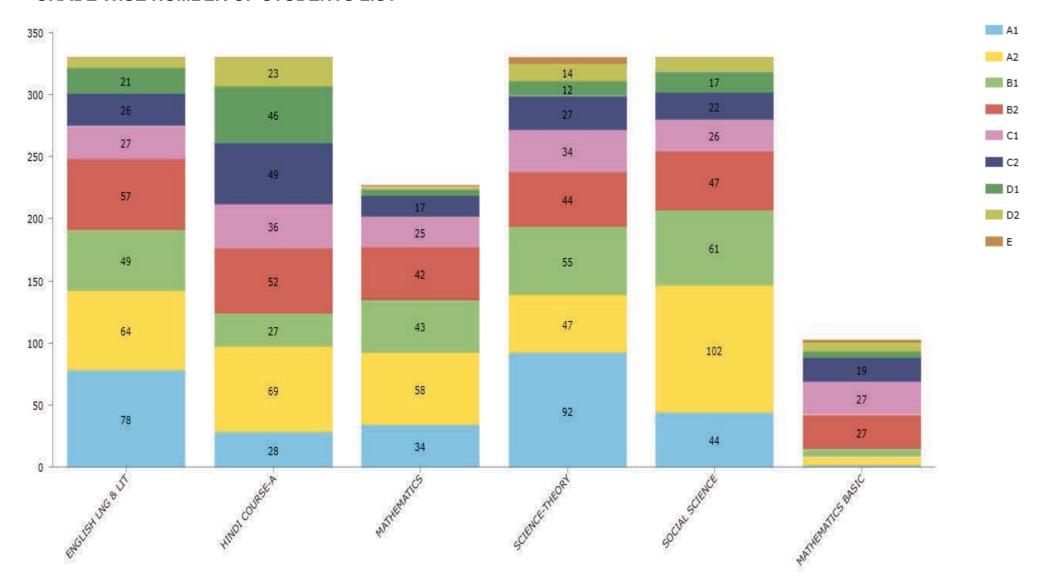
# **HIGHEST AND AVERAGE SCORE**



# **SCHOOL PERFORMANCE GRADE WISE**



# **GRADE WISE NUMBER OF STUDENTS LIST**



CI	Λ	SS	4	n	41	
v	_~	-	- 1	u	ш	

Subjects	A1	A2	B1	B2	C1	C2	D1	D2	E
ENGLISH LNG & LIT	78	64	49	57	27	26	21	8	0
HINDI COURSE-A	28	69	27	52	36	49	46	23	0
MATHEMATICS	34	58	43	42	25	17	5	2	1
SCIENCE-THEORY	92	47	55	44	34	27	12	14	5
SOCIAL SCIENCE	44	102	61	47	26	22	17	11	0
MATHEMATICS BASIC	2	6	7	27	27	19	5	8	2